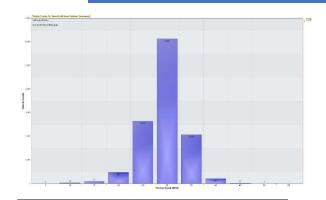
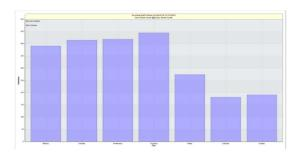
HALL LANE CAMERA OCTOBER – NOVEMBER 2023



11,643 : - 20% of these are speeding

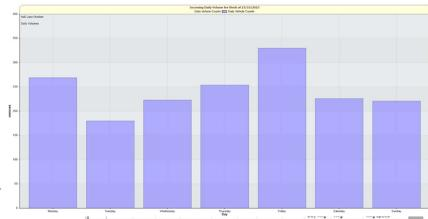
Day/Time Ending	Max Speed
10/10/2023 15:00:00	40
10/10/2023 16:00:00	40
12/10/2023 06:00:00	40
12/10/2023 08:00:00	40
12/10/2023 09:00:00	40
12/10/2023 17:00:00	40
13/10/2023 08:00:00	40
13/10/2023 09:00:00	40
13/10/2023 16:00:00	40
16/10/2023 08:00:00	40
16/10/2023 09:00:00	40
16/10/2023 14:00:00	40
17/10/2023 15:00:00	40
17/10/2023 16:00:00	40
18/10/2023 09:00:00	40
18/10/2023 14:00:00	40
19/10/2023 08:00:00	40
19/10/2023 09:00:00	40
19/10/2023 14:00:00	40
19/10/2023 15:00:00	40
19/10/2023 16:00:00	40
20/10/2023 08:00:00	40
20/10/2023 09:00:00	40
30/10/2023 09:00:00	40
31/10/2023 09:00:00	40
31/10/2023 15:00:00	40
31/10/2023 16:00:00	40
01/11/2023 09:00:00	40
01/11/2023 16:00:00	40
03/11/2023 09:00:00	40
03/11/2023 16:00:00	40
06/11/2023 15:00:00	40
06/11/2023 16:00:00	40
07/11/2023 09:00:00	40
07/11/2023 16:00:00	40
08/11/2023 15:00:00	40
08/11/2023 16:00:00	40
13/11/2023 16:00:00	40
14/11/2023 09:00:00	40



Hour	Monday 23/10/2023	Tuesday 24/10/2023	Wednesday 25/10/2023	Thursday 26/10/2023	Friday 27/10/2023	Saturday 28/10/2023	Sunday 29/10/2023	Week Day Avg	Weekend Avg	Week Day 85% Avg Speed
0 - 1	0	0	0	0	0	27	0	0	27	0
1 - 2	0	0	0	0	0	0	27	0	27	0
2 - 3	0	0	0	27	0	0	0	27	0	30
3-4	0	0	0	0	0	0	0	0	0	0
4-5	0	0	0	0	29.5	27	0	29.5	27	35
5 - 6	27	27	32	27	0	27	37	28	32	31.3
6-7	25	25.3	27	24.5	0	24.5	32	25.3	27	29.6
7-8	26.8	26.8	27.1	28	26.9	27	0	27.2	27	32.4
8-9	29.1	28.3	27	27.9	27	27.5	29.5	28	28	32.1
9 - 10	26	26.3	28.9	25.2	25.4	25.3	25.6	26.1	25.5	30.9
10 - 11	27	28.4	25.8	26.9	25.9	28.5	25.4	26.7	26.2	31.3
11 - 12	25.3	24.5	24.4	25.8	28	25.3	22.3	25.6	23.6	30.7
12 - 13	26.9	25.3	26.5	26.1	27.1	27.2	23.3	26.6	25.2	31.1
13 - 14	26.6	24	25.6	26.8	26.7	23.9	27.9	26.2	25.6	30
14 - 15	25.4	27.1	25.9	23.8	27.9	19.5	28.1	26.1	25.1	30.9
15 - 16	27.9	26.4	25.7	25.3	25.3	21.4	26.5	26.1	24.1	30.9
16 - 17	26.2	26.5	27.5	27	24.7	25.8	26.5	26.2	26	31.3
17 - 18	25.9	27	27	25.7	25.7	25.4	26.2	26.1	25.7	30.2
18 - 19	26.2	25.8	25.4	25.2	25.5	27.5	24.6	25.6	26.4	30.4
19 - 20	28.4	25	26.7	23.5	26.6	28.5	26.4	25.8	27.2	30.6
20 - 21	28.2	25.8	23.3	25.6	27.2	25.8	26.4	26.2	26.1	31.2
21 - 22	25.3	24.5	24.5	0	23.7	29	27	24.5	28.4	29.4
22 - 23	22	29.5	27	24.5	25.8	29.5	29	25.1	29.3	30.7
23 - 24	27	22	0	0	28.3	24	0	27	24	30
Totals	26.7	26.4	26.3	26	26.3	25.6	25.9			
% of Total	14.6%	14.4%	14.4%	14.2%	14.4%	14%	14.1%			

Day/Time Ending	Max
	▼ Speed 🏋
11/10/2023 17:00:00	45
13/10/2023 12:00:00	50
13/10/2023 15:00:00	45
14/10/2023 17:00:00	45
16/10/2023 18:00:00	50
17/10/2023 09:00:00	45
17/10/2023 21:00:00	50
19/10/2023 19:00:00	45
19/10/2023 21:00:00	45
21/10/2023 12:00:00	45
22/10/2023 09:00:00	45
23/10/2023 17:00:00	45
28/10/2023 22:00:00	55
31/10/2023 10:00:00	45
02/11/2023 16:00:00	45
09/11/2023 13:00:00	45
09/11/2023 19:00:00	45
10/11/2023 10:00:00	45
11/11/2023 01:00:00	45
15/11/2023 10:00:00	45

	Hour	Monday 16/10/2023	Tuesday 17/10/2023	Wednesday 18/10/2023	Thursday 19/10/2023	Priday 20/10/2023	Saturday 21/10/2023	Sunday 22/10/2023	Week Day Avg	Weekend Avg	Week Day 85% Avg Speed
•	0 - 1	0	0	0	0	0	0	0	0	0	0
	1-2	0	0	0	0	0	0	27	0	27	0
	2-3	32	32	0	0	27	0	0	30.3	0	33.3
	3-4	0	0	0	27	0	27	0	27	27	30
	4-5	0	0	0	0	0	0	0	0	0	0
	5 - 6	22	27	0	22	27	27	0	24	27	27.5
	6-7	27.2	27.1	30.3	25	32	0	27	27.1	27	32.2
	7-8	28.3	27.2	28.7	27.2	26.7	28.2	23.7	27.6	26.5	31.7
	8-9	27.7	28.1	27.8	27.7	27.2	27	29.1	27.7	28.1	32
	9 - 10	25.2	25.9	27.3	26.6	27.6	25.9	26.5	26.3	26.3	31
	10 - 11	27.2	24.6	27.3	26.9	27.1	26.7	25.3	26.6	26.1	31.1
	11 - 12	24.8	27.6	26.7	26.9	27.6	26.9	26.1	26.5	26.4	31
	12 - 13	23.9	23	26.5	27.5	25.5	27.2	24.5	25.2	25.4	29.7
	13 - 14	26.3	25.2	26	25.7	28.2	27	26.3	26.1	26.5	30.7
	14 - 15	26.5	28.2	24.9	27.3	26.9	26.7	25.8	26.8	26.1	31.5
	15 - 16	26	27.4	26.8	27.1	25.1	20.5	26	26.6	22.9	31.2
	16 - 17	26.6	24.4	26.9	28.7	25.7	26.3	23.9	26.5	25	31.6
	17 - 18	27.9	26	26.8	26.5	25.9	26.5	28.4	26.6	27.1	31
	18 - 19	26.3	24.8	25.4	28.7	27.2	26.3	26.1	26.3	26.2	30.2
	19 - 20	27.5	27.1	27.1	27.8	24.6	26.5	27.7	26.9	26.8	30.6
	20 - 21	28.7	28	26.2	29.5	27	25.6	29.7	28	27.5	33
	21 - 22	27	28.7	32	25.8	28.7	28.2	27	27.9	28	32.2
	22 - 23	22	0	27	0	32	27	0	27	27	30
	23 - 24	0	0	22	0	12	25	24.5	17	24.9	20
	Totals	26.8	26.7	27	27.3	26.6	26.1	26			
	% of Total	14.4%	14.3%	14.5%	14.6%	14.3%	14%	13.9%			



Top Speeders	Max
	▼ Speed →
13/10/2023 12:00:00	50
16/10/2023 18:00:00	50
17/10/2023 21:00:00	50
28/10/2023 22:00:00	55

1				Cay						Land share
0 - 1	0	1	0	0	0	1	0	0.2	0.5	30
1-2	0	0	0	0	0	0	4	0	2	0
2-3	1	1	0	1	1	0	0	0.8	0	32.5
3-4	0	0	0	2	0	1	0	0.4	0.5	30
4-5	0	0	0	1	2	1	0	0.6	0.5	32.5
5-6	3	2	1	6	3	3	1	3	2	32
6-7	11	16	15	16	10	5	5	13.6	5	30.4
7-8	68	73	111	121	80	12	4	90.6	8	31.9
8-9	174	141	207	207	169	32	22	179.6	27	32.3
9 - 10	153	117	57	65	54	37	58	89.2	47.5	31.8
10 - 11	53	69	62	51	62	49	58	59.4	53.5	30.7
11 - 12	62	57	56	48	46	53	72	53.8	62.5	30.7
12 - 13	44	64	39	51	61	67	75	51.8	71	31
13 - 14	51	62	49	68	49	65	65	55.8	65	30.5
14 - 15	73	112	96	125	101	40	56	101.4	48	31.4
15 - 16	87	116	72	85	71	48	41	86.2	44.5	30.9
16 - 17	65	110	73	105	76	62	43	85.8	52.5	31.2
17 - 18	50	98	65	107	80	56	30	80	43	30.2
18 - 19	56	80	41	80	44	47	24	60.2	35.5	29.8
19 - 20	33	54	28	51	36	40	21	40.4	30.5	30.9
20 - 21	19	38	13	24	13	26	17	21.4	21.5	31.2
21 - 22	11	15	9	12	12	16	6	11.8	11	30.1
22 - 23	6	4	3	4	5	9	3	4.4	6	32.7
23 - 24	4	4	1	1	6	10	2	3.2	6	30
Totals	1024	1234	998	1231	981	680	607			
% of Total	15.2%	18.3%	14.8%	18.2%	14.5%	10.1%	9%			